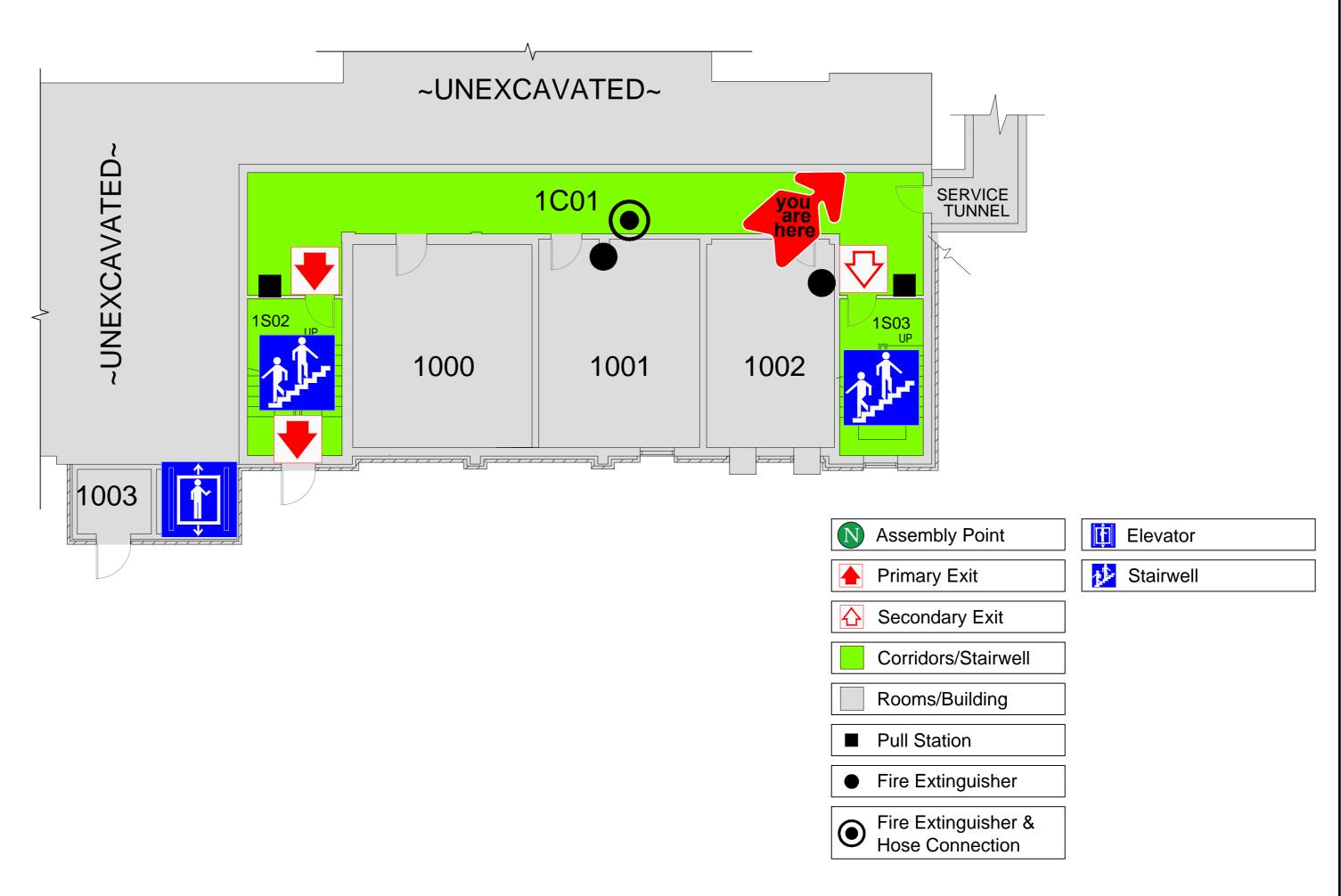
### **LEVEL 1 - EMERGENCY EVACUATION & LOCATION PLAN**

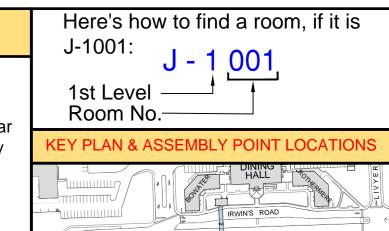


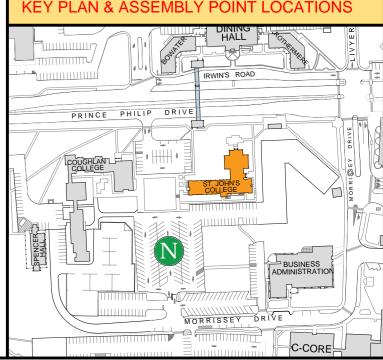
#### If The Fire Alarm Sounds:

- 1. Stop all work and remain calm;
- 2. Evacuate IMMEDIATELY using the nearest safe exit, proceed outside, and clear the building to a minimum distance of 100 m (300 feet) to the nearest assembly point: DO NOT USE ELEVATORS FOR EVACUATION PURPOSES:
- 3. If you require assistance to evacuate:
  - a. take shelter in a safe location,
  - b. inform someone of your location, and
  - c. ask them to notify CEP or Fire Department (Main Entrance) of your location.
- 4. Do not attempt to remove any vehicle from the parking lot/garage;
- 5. Obey all instructions of the Emergency Wardens and CEP;
- 6. Comply with Fire Department orders; and
- 7. Return to the building only when CEP has authorized you to do so.

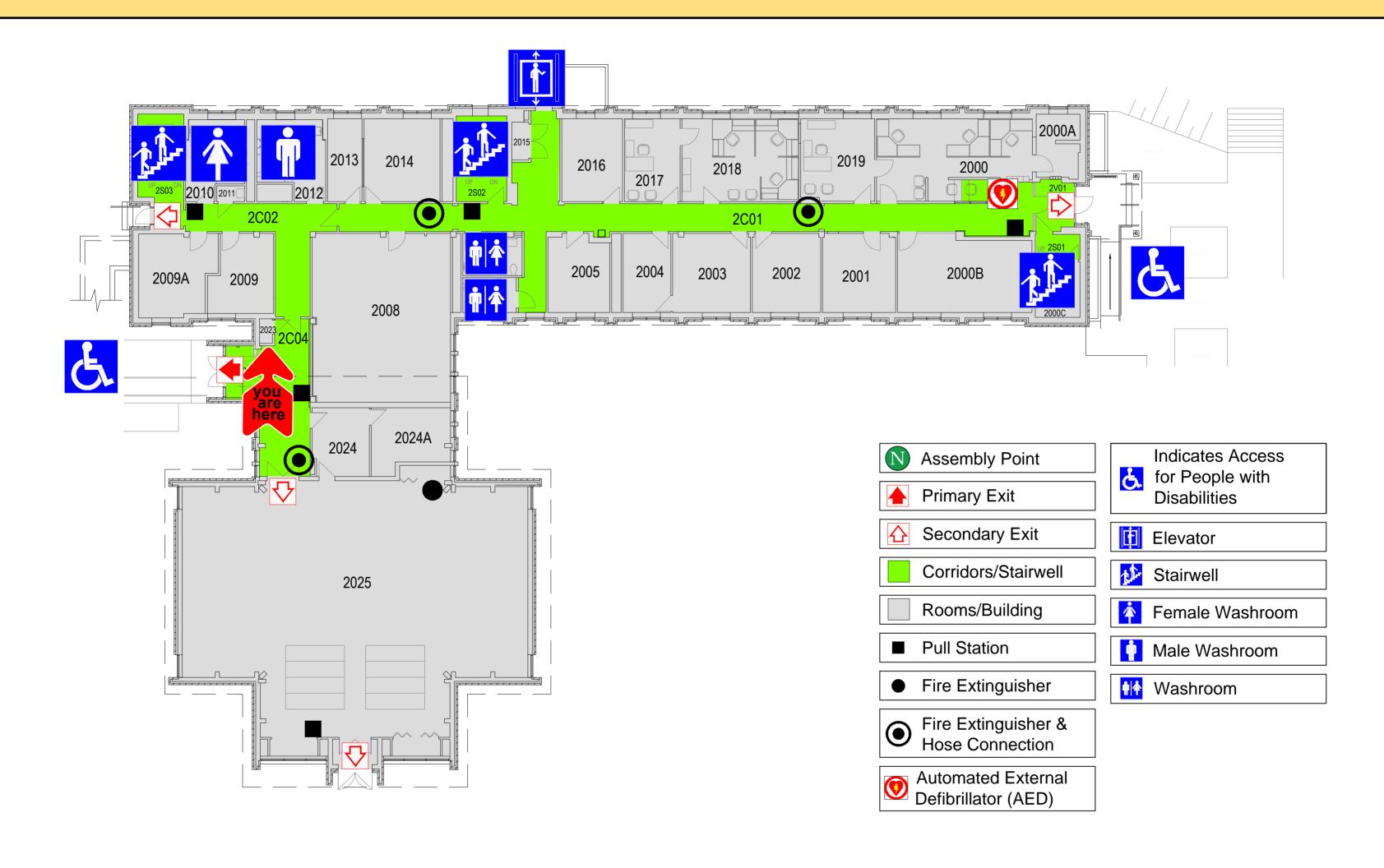
#### If You Discover Fire, See Smoke Or Smell Gas:

- 1. Sound alarm to warn occupants; (Fire alarm pull station)
- Evacuate IMMEDIATELY using the nearest safe exit, proceed outside, and clear the building to a minimum distance of 100 m (300 feet) to the nearest assembly point: DO NOT USE ELEVATORS FOR EVACUATION PURPOSES;
- 3. If you require assistance to evacuate:
  - a. take shelter in a safe location,
  - b. inform someone of your location, and
  - c. ask them to notify CEP or Fire Department (Main Entrance) of your location.
- 4. If trained to do so, fight fire using a fire extinguisher only if it is small and not between you and an exit; and
- 5. Call Campus Enforcement and Patrol at 864-4100





### **LEVEL 2 - EMERGENCY EVACUATION & LOCATION PLAN**



### If The Fire Alarm Sounds:

- 1. Stop all work and remain calm;
- Evacuate IMMEDIATELY using the nearest safe exit, proceed outside, and clear the building to a minimum distance of 100 m (300 feet) to the nearest assembly point: DO NOT USE ELEVATORS FOR EVACUATION PURPOSES;
- 3. If you require assistance to evacuate:
  - a. take shelter in a safe location,
  - b. inform someone of your location, and
  - c. ask them to notify CEP or Fire Department (Main Entrance) of your location.
- 4. Do not attempt to remove any vehicle from the parking lot/garage;
- 5. Obey all instructions of the Emergency Wardens and CEP;
- 6. Comply with Fire Department orders; and
- 7. Return to the building only when CEP has authorized you to do so.

### If You Discover Fire, See Smoke Or Smell Gas:

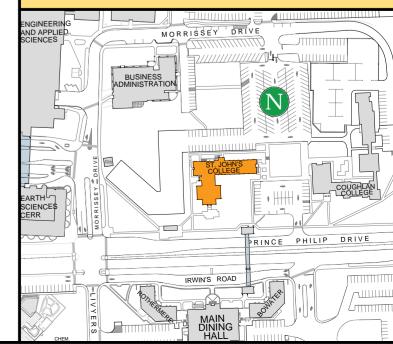
- 1. Sound alarm to warn occupants; (Fire alarm pull station)
- Evacuate IMMEDIATELY using the nearest safe exit, proceed outside, and clear the building to a minimum distance of 100 m (300 feet) to the nearest assembly point: DO NOT USE ELEVATORS FOR EVACUATION PURPOSES;
- 3. If you require assistance to evacuate:
  - a. take shelter in a safe location,
  - b. inform someone of your location, and
  - c. ask them to notify CEP or Fire Department (Main Entrance) of your location.
- 4. If trained to do so, fight fire using a fire extinguisher only if it is small and not between you and an exit; and
- 5. Call Campus Enforcement and Patrol at 864-4100

Here's how to find a room, if it is

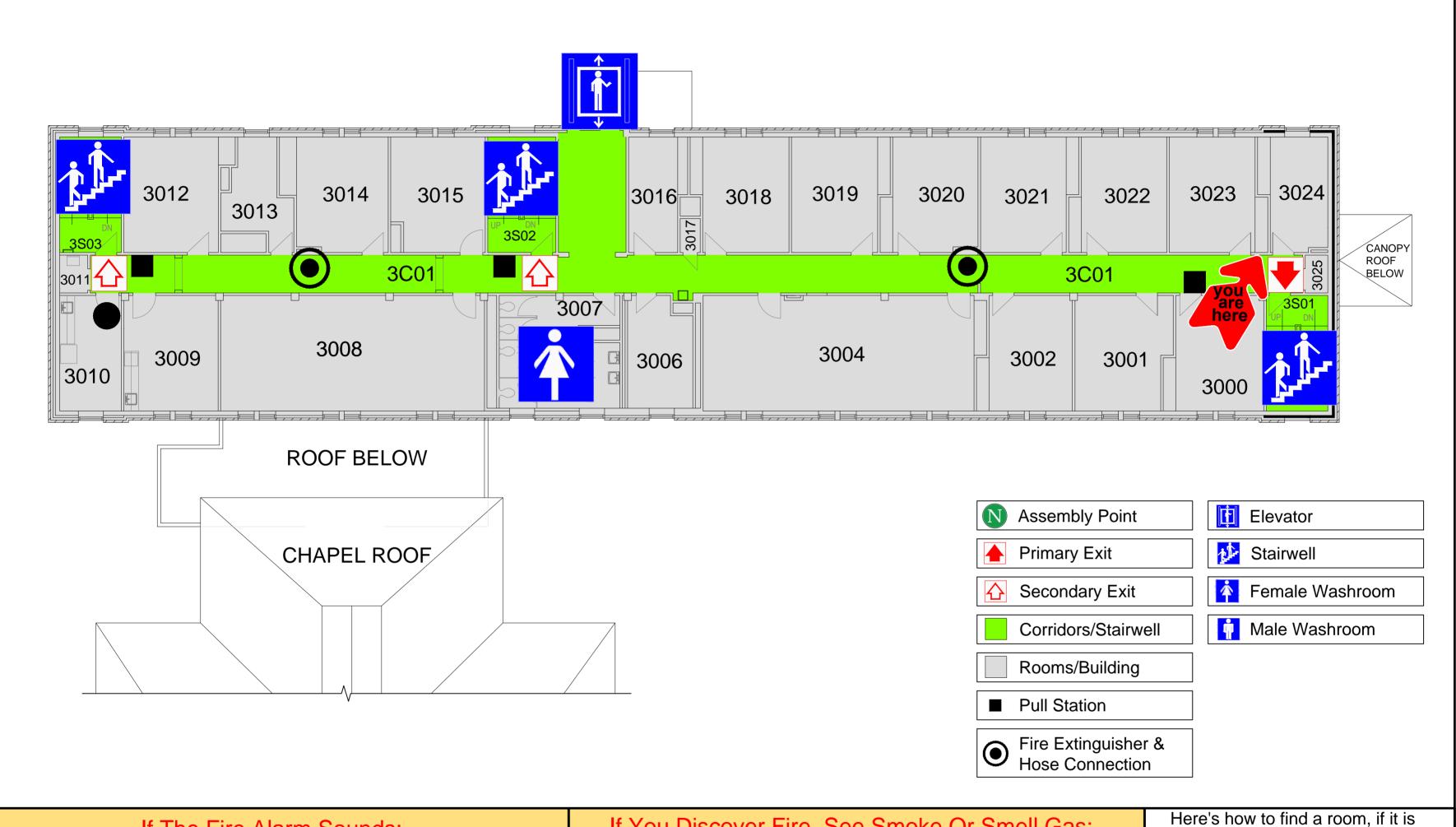
J-2001:

2nd Level
Room No.

KEY PLAN & ASSEMBLY POINT LOCATIONS



### LEVEL 3 - EMERGENCY EVACUATION & LOCATION PLAN



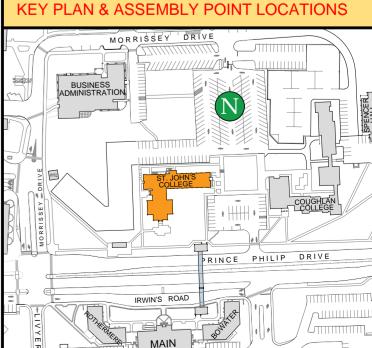
#### If The Fire Alarm Sounds:

- 1. Stop all work and remain calm;
- 2. Evacuate IMMEDIATELY using the nearest safe exit, proceed outside, and clear the building to a minimum distance of 100 m (300 feet) to the nearest assembly point: DO NOT USE ELEVATORS FOR EVACUATION PURPOSES;
- 3. If you require assistance to evacuate:
  - a. take shelter in a safe location,
  - inform someone of your location, and
  - c. ask them to notify CEP or Fire Department (Main Entrance) of your location.
- 4. Do not attempt to remove any vehicle from the parking lot/garage;
- 5. Obey all instructions of the Emergency Wardens and CEP;
- 6. Comply with Fire Department orders; and
- 7. Return to the building only when CEP has authorized you to do so.

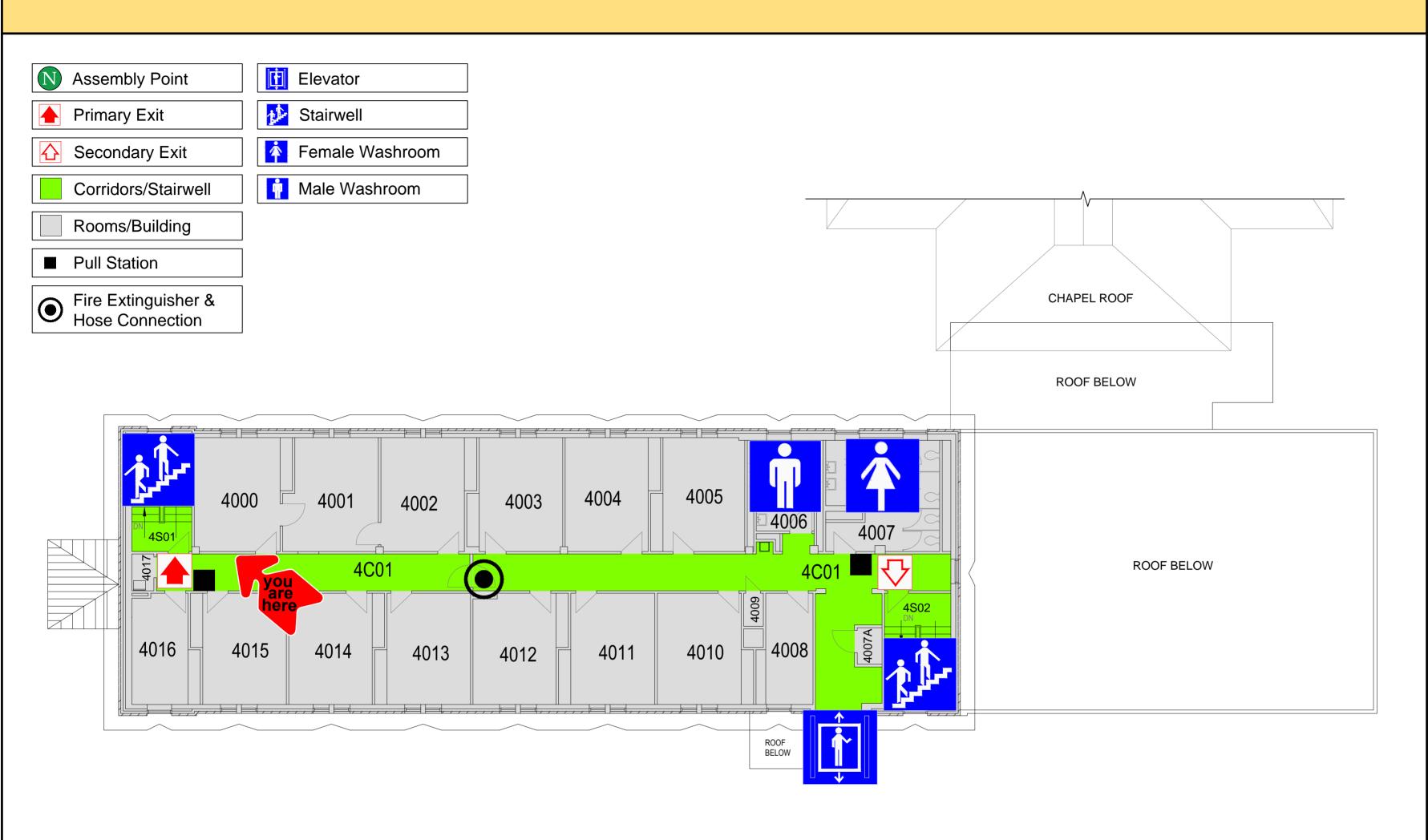
### If You Discover Fire, See Smoke Or Smell Gas:

- 1. Sound alarm to warn occupants; (Fire alarm pull station)
- 2. Evacuate IMMEDIATELY using the nearest safe exit, proceed outside, and clear the building to a minimum distance of 100 m (300 feet) to the nearest assembly point: DO NOT USE ELEVATORS FOR EVACUATION PURPOSES;
- 3. If you require assistance to evacuate:
  - a. take shelter in a safe location,
  - b. inform someone of your location, and
  - c. ask them to notify CEP or Fire Department (Main Entrance) of your location.
- 4. If trained to do so, fight fire using a fire extinguisher only if it is small and not between you and an exit; and
- 5. Call Campus Enforcement and Patrol at 864-4100

J-3001: 3rd Level Room No.



### **LEVEL 4 - EMERGENCY EVACUATION & LOCATION PLAN**



### If The Fire Alarm Sounds:

- 1. Stop all work and remain calm;
- Evacuate IMMEDIATELY using the nearest safe exit, proceed outside, and clear the building to a minimum distance of 100 m (300 feet) to the nearest assembly point: DO NOT USE ELEVATORS FOR EVACUATION PURPOSES;
- 3. If you require assistance to evacuate:
  - a. take shelter in a safe location,
  - b. inform someone of your location, and
  - c. ask them to notify CEP or Fire Department (Main Entrance) of your location.
- 4. Do not attempt to remove any vehicle from the parking lot/garage;
- 5. Obey all instructions of the Emergency Wardens and CEP;
- 6. Comply with Fire Department orders; and
- 7. Return to the building only when CEP has authorized you to do so.

### If You Discover Fire, See Smoke Or Smell Gas:

- 1. Sound alarm to warn occupants; (Fire alarm pull station)
- Evacuate IMMEDIATELY using the nearest safe exit, proceed outside, and clear the building to a minimum distance of 100 m (300 feet) to the nearest assembly point: DO NOT USE ELEVATORS FOR EVACUATION PURPOSES;
- 3. If you require assistance to evacuate:
  - a. take shelter in a safe location,
  - b. inform someone of your location, and
  - c. ask them to notify CEP or Fire Department (Main Entrance) of your location.
- 4. If trained to do so, fight fire using a fire extinguisher only if it is small and not between you and an exit; and
- 5. Call Campus Enforcement and Patrol at 864-4100

Here's how to find a room, if it is

J-4001:

J - 4 001

4th Level
Room No.



